

Your toolkit on home design, material colour palettes & exterior facades from leading Australian brands.





Bring Your Home To Life

If you are building or renovating, you need confidence in what you select from the beginning. We believe the choices you make for the exterior of your home set the tone for your interior. These decisions will influence the way you and your family live and how your home will last well into the future.

The CSR Style Guide is inspired by global trends, adapted to suit Australians. We have worked closely with leading design studio Nexus Designs to showcase six home designs and nine exterior material colour palettes that hero the beauty and flexibility of our products – and how they can be used on popular and emerging home styles.

At CSR, we don't see ourselves as a supplier, we are a partner in your build – working with you to create a home that makes you smile every time you enter the front door.

Discover the beauty of Monier™ Roof tiles and the tactility of PGH Bricks & Pavers. Consider clever cladding with Cemintel and Hebel, through to industry-leading ventilation and insulation solutions with Bradford™. CSR brings the best of both Australian ingenuity and tradition to your build.

Turn the page to explore the *CSR Style Guide*, a comprehensive toolkit offering inspiration and industry advice in home designs and material colour palette selections for your home's exterior.



Considering the design of your home, as well as the materials and products used to create it, is an important step in your build journey. To help you get started, here are some important tips and considerations.

YOUR HOME DESIGN

home designs along with our suggested material colour palettes comprised of CSR's material facade and build solutions. From overlay our material colour palettes. To help you bring your home to life even more, experiment with our CSR iDesign visualiser tool so you have a complete view of what your new home can look like.

Do you live in the city or a more rural or coastal region? Lighter shades and airy designs often work better in warmer climates, while rich and dark palettes combined with connected interior spaces are often suited to cooler areas. Consider the natural landscape and outdoor space you need as this can impact the choice of home design and materials.

FOR FURTHER ADVICE & INFORMATION ON PRODUCT SELECTION FOR YOUR HOME, START WITH THE CSR STYLE QUIZ. SCAN THE QR CODE TO TAKE OUR QUIZ ONLINE & DISCOVER YOUR STYLE



Your Design & Build Toolkit

On the following pages you will find six popular and emerging Contemporary to Industrial, choose the home design you love. Take our CSR Style Quiz online to discover your home design style, then

YOUR LOCATION



FACADE

WHAT MATERIALS TO USE?

Once you have decided on your home design and material colour palette, it's time to look at the details. All CSR products are available in a variety of colours, sizes, profiles and textures, allowing you to build the style you want, from the outside in.

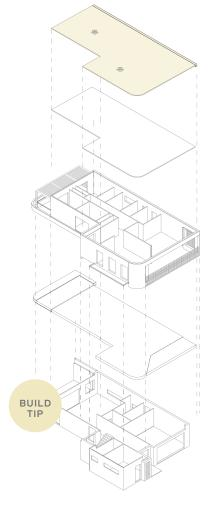
On top of your home is Monier Roofing, available in a variety of colours and flat or classic profiles. Consider the type of ridge capping (the cover where two tiles meet) as this impacts the finish of your roof. Don't forget to look at vents from Bradford Ventilation, which are important to creating a more comfortable, healthier and energy efficient home.

Cladding is the outer visible surface of your home's facade. Fibre cement cladding such as Cemintel or aerated concrete cladding such as Hebel are available in a variety of colours and can be installed in different ways depending on the design of your home.

PGH Bricks & Stone bring added dimension to your home facade. The way bricks are laid is called a bond. Stretcher, Stacked or Flemish bonds are the most common. Hit-and-miss bond, as seen here in our Industrial home design, brings added dimension, privacy and stacks of style.

WHAT YOU CAN'T SEE MATTERS!

Our *Industrial* double storey home design shown here not only looks good – within its layers are performance and energy efficiency products that help it feel good as well. As one of Australia's leading suppliers of insulation and acoustic solutions, Bradford Insulation and Ventilation products improve the performance of your home for year-round comfort and longevity.



Don't forget the products that lie in the hidden layers of your home also contribute to its performance.

This CSR Contemporary home design features Bradford Anticon™ Roof
Blanket, a foil-faced glasswool insulation layer that is specifically designed for metal roof applications, such as the flat roof you see above, and helps control condensation, acoustics and thermal performance.

BUILD YOUR HOME IN

Easy Neutrals

A material palette of textural touches and elegant tones, Easy Neutrals pairs harmoniously with a Contemporary home design. In this gentle palette, linear cladding pairs with raw and rendered finishes to showcase a minimalist look.

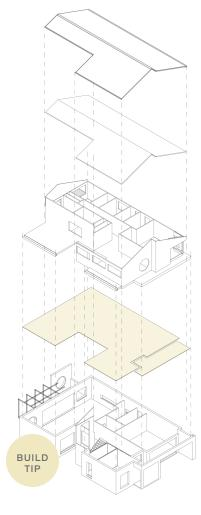
PRODUCT & STYLING TIPS

- 1 Taking cladding such as brick or weatherboard into the external front entry will establish a textural link between indoor and outdoor spaces.
- 2 Choose bricks with a weathered and raw appearance to add texture without interfering with the colour palette. The Manhattan range has been purpose-made to reflect a recycled look while offering consistent strength, durability and longevity, plus the benefits of Exposure Grading for tough weather.
- **3** When designing a garden to complement *Easy Neutrals*, look to native grasses and eucalypts in softer shades of green and silvers to balance its muted tones.



EASY NEUTRALS FEATURES (CLOCKWISE FROM TOP): MONIER™ ROOFING CONCRETE HORIZON ROOF TILE - SEASHELL | CEMINTEL CLADDING EDGE®
BOND 75MM PAINTED DULUX® WEATHERSHIELD® IN DULUX® HOG BRISTLE® QUARTER (LOW SHEEN) | GUTTER/FASCIA/TRIMS COLORBOND® SURFMIST® &
COLORBOND® EVENING HAZE® | METAL ACCENT STAINLESS STEEL | TIMBER FINISH NATURAL TIMBER BATTENS | CEMINTEL CLADDING TERRITORY™
WOODLANDS LIMED | PGH BRICKS MANHATTAN - EAST HAMPTON | ACCESSORY FLOS MINI GLO-BALL LAMP | HEBEL POWERPANEL™ CLADDING RENDERED
WITH DULUX® ACRATEX® COATING SYSTEM IN DULUX® HOG BRISTLE® HALF | BACKGROUND PAINT ACCENT DULUX® VIVID WHITE™





Don't forget the products that lie in the hidden layers of your home also contribute to its performance.

This double storey CSR *Industrial* home design uses Hebel PowerFloor to reduce sound transfer between levels plus its thermal properties help keep your house warmer in winter and cooler in summer.

BUILD YOUR HOME IN

Strong Darks

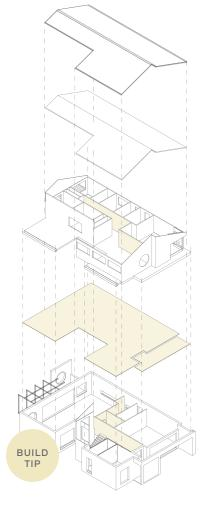
A dramatic material palette, Strong Darks offers a complex combination of products in textural tones of reds, charcoals and greys. This authentic material colour palette is perfect for a striking Industrial home.

PRODUCT & STYLING TIPS

- 1 To complete the *Industrial* look with bricks, consider a Stretcher bond or even Hit-and-miss brickwork with flush off-white mortar. Learn more about varieties of brick bond and mortar finishes on Page 35.
- 2 Make the most of natural light and bring in fresh air whenever possible through high-placed windows and Bradford Ventilation Windmaster™ wind-driven roof ventilation.
- **3** When planning the design of a garden to complement an *Industrial* home design, consider trellised vines such as Jasmine or perhaps trailing plants such as Licorice Plant (*Helichrysum Licorice*) from balconies or pots, offset with statement trees such as *Magnolia Grandiflora*.



STRONG DARKS FEATURES (CLOCKWISE FROM TOP): BRADFORD™ VENTILATION WINDMASTER™ ROOF VENT - COLORBOND® NIGHT SKY®
PGH BRICKS CHARACTER - JARRAH | METAL ACCENT COLORBOND® MANOR RED® | CEMINTEL CLADDING TERRITORY™ QUARRY CONCRETE
GUTTER/FASCIA/TRIMS COLORBOND® NIGHT SKY® & COLORBOND® MONUMENT® | CEMINTEL CLADDING TERRITORY™ RIDGE BLACK
MONIER™ ROOFING CONCRETE CAMBRIDGE ROOF TILE - SOHO NIGHT | BACKGROUND PAINT ACCENT DULUX® WESTERN MYALL



Don't forget the products that lie in the hidden layers of your home also contribute to its performance.

This double storey CSR Industrial home design uses Bradford SoundScreen™ Acoustic Insulation, a high-density glasswool acoustic insulation product ideal for use in internal walls and midfloors to reduce noise transfer.

BUILD YOUR HOME IN

Rich Browns

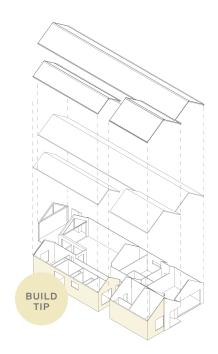
This material palette layers dark and moody shades of chocolate brown with undertones of rich deep purple and hints of grey green, showcasing tonal texture for a sophisticated Industrial home design.

PRODUCT & STYLING TIPS

- 1 Soften industrial-style surfaces by layering with the prefinished Cemintel Territory $^{\text{TM}}$ Woodlands range.
- 2 Bring exterior brickwork indoors for a powerful style statement such as a feature wall, fireplace or flooring.
- 3 For planting choices, look to shades of lilac to complement the Rich Browns palette, including easy-care Agapanthus paired with a ground cover of Creeping Thyme (Thymus serpyllum).



BELLAGIO DOOR HANDLE | PGH BRICKS DARK AND STORMY - MONSOON | BACKGROUND PAINT ACCENT DULUX® STORM WARNING



Don't forget the products that lie in the hidden layers of your home also contribute to its performance.

This Barnhouse design uses Bradford Gold™ and Gold™ Hi-Performance Wall Batts as thermal barriers to enhance thermal resistance to help slow down temperature change to the inside of the home, keeping your house warmer in winter and cooler in summer.

BUILD YOUR HOME IN

Bold Blacks

Strongly defined, the Bold Blacks material palette is all about contrast and showcasing the raw beauty of the base materials. Contrasting shades highlight the clean lines and angular elements of a Barnhouse design.

PRODUCT & STYLING TIPS

- **1** Finish a *Barnhouse* roof with A-line ridging, which provides a clean finish that complements flatter-profile roof tiles.
- 2 Hebel's PowerProfile® is an affordable option compared to that of standing seam and similar metal cladding systems and has two unique accessory profiles to achieve the look, Trapezoidal and Bullnose.
- **3** Fencing is a key element for streamlined homes such as Barnhouse or Contemporary designs; consider black timber batten fencing combined with a planting mix of eucalypts and native grasses.



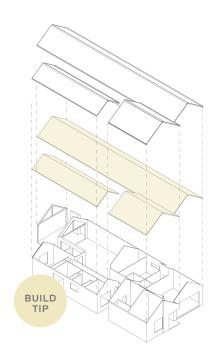
BOLD BLACKS FEATURES (CLOCKWISE FROM TOP): MONIER™ ROOFING TERRACOTTA URBAN SHINGLE ROOF TILE - TITAN

HEBEL POWERPROFILE® CLADDING TRAPEZOIDAL PROFILE RENDERED COLORBOND® MONUMENT® | CEMINTEL CLADDING MOSAIC® CLADDING

PAINTED DULUX® DESIGN CONCRETE EFFECT ONYX EDGE | HEBEL POWERPANEL¾ CLADDING RENDERED WITH DULUX® ACRATEX® COATING

SYSTEM IN DULUX® VIVID WHITE™ | GUTTER/FASCIA/TRIMS COLORBOND® MONUMENT® & COLORBOND® NIGHT SKY® ACCESSORY PITTELLA

MARALINA LA LUNA DOOR HANDLE CEMINTEL CLADDING TERRITORY™ WOODLANDS EBONY | BACKGROUND PAINT ACCENT DULUX® VIVID WHITE™



Don't forget the products that lie in the hidden layers of your home also contribute to its performance.

This Barnhouse design uses Bradford Thermoseal™ Roof Sarking which acts as a weather barrier under tiled roofs and minimises heat build-up inside your roof.

BUILD YOUR HOME IN

Warm Greys

A calming and soft selection of warm hues and textural finishes, the Warm Greys material palette layers shades of grey on the clean form of a Barnhouse design for subtle perfection.

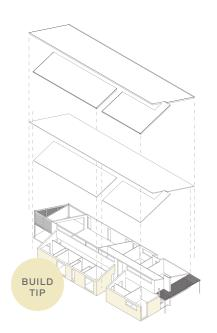
PRODUCT & STYLING TIPS

- 1 Bring your external style indoors; Cemintel Edge™ Cladding fibre cement for a feature wall is an alternative to traditional tongue and groove timber wall joints.
- 2 In a bushfire zone? Choose Bushfire Attack Level (BAL) rated products appropriate to your rating, including Bradford Fireseal range, made from non-combustible Rockwool. Always check with your builder before selecting materials in a bushfire area.
- 3 Warm Greys is best complemented by silver-toned plantings; try Lambs Ear (Stachys lanata) mixed with Dichondra Silver Falls (Dichondra argentea) as groundcovers, and droughttolerant native rosemary (Westringa fruticose).



ACCESSORY MASSON TANIMI CYLINDER EXTERIOR CONCRETE WALL LIGHT | MONIER™ ROOFING TERRACOTTA URBAN SHINGLE ROOF TILE - RAVINE | BACKGROUND PAINT ACCENT DULUX® SILKWORT





Don't forget the products that lie in the hidden layers of your home also contribute to its performance.

This Modernist home design uses Bradford EnvirosealTM Wall Wrap, a vapour permeable wall wrap which allows moisture to safely escape your home, helping to reduce the risk of condensation damage.

BUILD YOUR HOME IN

Pure Naturals

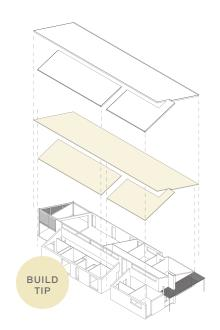
This refreshing palette of soft creams is complemented by stone cladding and bagged surfaces. Celebrating the connection between indoor and outdoor spaces, the Pure Naturals material palette pairs perfectly with an authentic and liveable Modernist home design.

PRODUCT & STYLING TIPS

- 1 Choose an acrylic coating system for external walls built with Hebel in your choice from the *Pure Naturals* palette, such as a warm neutral that pairs perfectly with textural bricks and stone.
- 2 Consider how your bricks stack up and what holds them together; a Stretcher bond with raked off-white mortar will create dimension and slight shadowing to your brickwork, perfect for the textural characteristics of a *Modernist* home.
- **3** Extend the warmth and texture of brick and stone from your facade through outdoor feature seating or a fireplace, surrounded by soft, unstructured native plantings.



PURE NATURALS FEATURES (CLOCKWISE FROM TOP): HEBEL POWERPANEL^{XL} CLADDING RENDERED WITH DULUX® ACRATEX® COATING SYSTEM
IN DULUX® TUFT | BRADFORD™ VENTILATION WINDMASTER™ ROOF VENT - COLORBOND® SURFMIST® | PGH STONE RUGGED LEDGESTONE SILVER PEAK GUTTER/FASCIA/TRIMS COLORBOND® SURFMIST® & COLORBOND® DOVER WHITE™ | PGH BRICKS ELEMENTS - JAROSITE
MONIER™ ROOFING CONCRETE HORIZON ROOF TILE - SEASHELL | BACKGROUND PAINT ACCENT DULUX® CAT MINT



Don't forget the products that lie in the hidden layers of your home also contribute to its performance.

This *Modernist* design uses Bradford Gold™ and Gold™ High Performance Ceiling Batts as thermal barriers to slow down temperature change to the inside of the home, keeping your house warmer in winter and cooler in summer.

BUILD YOUR HOME IN

Soft Earth

The rich reds and terracottas of the Soft Earth material palette reflect the Australian landscape while celebrating its raw materials. Warm and authentic, a Modernist home design suits the rugged beauty of this palette.

PRODUCT & STYLING TIPS

- 1 Terracotta roof tiles offer a richness and depth of colour that will never fade, ensuring the beauty of your home for decades. Alternatively, for a more refined roof finish opt for Monier's Terracotta Urban Shingle flat profile roof tile in Earth.
- **2** Hebel PowerPanel^{XL} in a bagged render finish will bring a highly textured look to your home paired with a light brick such as PGH Morada Ceniza to complement fibre cement cladding.
- **3** Stick to natural materials when creating a landscape to complement the *Soft Earth* palette, such as rich timber decking and pebbled driveways edged with terracotta bricks and native grasses.




SOFT EARTH FEATURES (CLOCKWISE FROM TOP): MONIER™ ROOFING TERRACOTTA MARSEILLE ROOF TILE - SUNSET

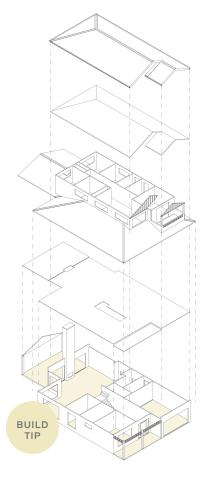
CEMINTEL CLADDING BARESTONE® ORIGINAL | BRADFORD™ VENTILATION AIROMATIC™ ROOF VENT - COLORBOND® HEADLAND®

CEMINTEL CLADDING ASPECT CLADDING® PAINTED DULUX® WEATHERSHIELD® IN DULUX® LINSEED (LOW SHEEN) | GUTTER/FASCIA/TRIMS

COLORBOND® GULLY® & COLORBOND® WOODLAND GREY® | TIMBER ACCENT RICH WARM TIMBER | ACCESSORY DESIGNER DOORWARE

NEO BLADE DOOR HANDLE | BACKGROUND PAINT ACCENT DULUX® WHITE DUCK





Don't forget the products that lie in the hidden layers of your home also contribute to its performance.

In this *Classic* design, Cemintel Constructafloor® can be combined with a suitable waterproofing system and covered with your selection of tiles, decorative finishes, synthetic turf, outdoor carpets or suitable paint finishes for true indoor/outdoor living.

BUILD YOUR HOME IN

Fresh Greys

Celebrate natural, light and easy-to-live-with grey tones. The ultimate in soft neutrals, the Fresh Greys material palette is a new take on this still-popular palette, complementing a Classic home design with textural details.

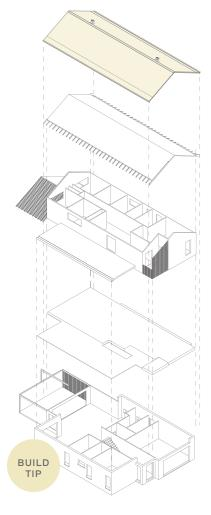
PRODUCT & STYLING TIPS

- 1 Complete the look with Cemintel Edge™ Cladding used as eaves; white trims on grey weatherboards create a striking facade.
- 2 Elevate your roof with A-line ridging, which complements a more streamlined profile roof tile such as those in Monier's Concrete Horizon range, or even the Atura range in Silver Perch, which features a medium profile.
- **3** A variety of flowering shrubs, such as camellias, azaleas, hydrangeas and shade-tolerant Impatiens or Native Violets will ensure blooms year-round in a *Classic* home garden.



FRESH GREYS FEATURES (CLOCKWISE FROM TOP): PGH STONE NATURAL FIELDSTONE - ALPINE GREY | CEMINTEL CLADDING BALMORAL®
WEATHERBOARDS 180MM PAINTED DULUX® WEATHERSHIELD® IN DULUX® MILTON MOON (LOW SHEEN) | TIMBER ACCENT WHITE TIMBER TRIMS
GUTTER/FASCIA/TRIMS COLORBOND® DOVER WHITE™ & COLORBOND® SOUTHERLY® | BRADFORD™ VENTILATION WINDMASTER™
ROOF VENT - COLORBOND® SOUTHERLY® | MONIER™ ROOFING CONCRETE ATURA ROOF TILE - SILVER PERCH
BACKGROUND PAINT ACCENT DULUX® MANORBURN





Don't forget the products that lie in the hidden layers of your home also contribute to its performance.

In a Coastal home design, make the most of natural light and bring in fresh air whenever possible through large windows and Bradford WindMaster™ wind-driven roof ventilation.

BUILD YOUR HOME IN

Bright Whites

Freshen up a Coastal exterior with the Bright Whites material palette, which allows the architecture to take centre stage. A perfect choice for detailed facades, the key to an all-white palette is to add varying textural layers to create depth and interest.

PRODUCT & STYLING TIPS

- 1 Add instant character and highlight the textural beauty of existing materials with paint; full strength for bricks and half strength for timber trims.
- 2 Have a narrow block? Choose horizontal cladding such as Cemintel Balmoral for *Classic* designs and Cemintel Edge for *Coastal* to help create the illusion of width.
- **3** When planning your outdoor spaces to pair with a *Bright Whites* palette, add classical garden elements such as a gazebo or timber outdoor furniture painted in the same shades. For beachside homes, consider an outdoor shower, framed by Coast Banksia (*Banksia integrifolia*) or Native Wisteria (*Hardenbergia comptoniana*) for perennial charm.



BRIGHT WHITES FEATURES (CLOCKWISE FROM TOP): MONIER™ ROOFING CONCRETE ELABANA ROOF TILE - SALT SPRAY | PGH BRICKS
COMMONS - PAINT GRADE COMMON PAINTED DULUX® WHITE ON WHITE™ | PGH PAVERS WIRECUT - ACORN | CEMINTEL CLADDING HEADLAND®
WEATHERBOARDS PAINTED DULUX® WEATHERSHIELD® IN DULUX® WHITE ON WHITE™ (LOW SHEEN) | GUTTER/FASCIA/TRIMS COLORBOND®
DOVER WHITE™ & COLORBOND® SURFMIST® | HEBEL POWERPATTERN® TRACK 100MM CLADDING RENDERED WITH DULUX® ACRATEX® COATING
SYSTEM IN DULUX® WHITE ON WHITE™ | TIMBER ACCENT NATURAL GROOVED TIMBER | BACKGROUND PAINT ACCENT DULUX® WHITE ON WHITE™



OUR TOP TIPS FOR

Design & Product Selection

CSR is one of the leading providers of building solutions from the roof down, bringing the bes of Australian ingenuity to residential homes.

When building, make sure you have selected performance products for your home. CSR can guide you through design and product selection as you build.

Your home design

The best way to start your build journey is to ensure your home design is considered from the beginning. Think about the way you live, discover your style, and then explore the home design that best suits you.

From Contemporary to Classic, Barnhouse to Coastal, Modernist to Industrial, there are many home designs to choose from.

Take our CSR Style Quiz online to discover the home design that works for you, then overlay our material colour palettes to bring your home to life.

2 Consider your location

Your location is important when considering your style. Lighter shades and airy designs often work better in warmer climates, while dark palettes are often suited to cooler areas. These colour choices may influence the overall energy assessment of the home and there may be benefit in considering colour when building to a 7-Star rating.

The distance from your home to the coast or the bush, especially in bushfire-prone areas, will also influence the choice of material.

Where you position your home on your block can affect how the home performs. Try to place living spaces on the north-facing areas of your home and limit windows on the west side, or add blockout blinds or exterior awnings. Deciduous trees can provide shade during the hotter months, while allowing natural light during winter. Plants native to your area can also help to attract birds and other wildlife.

What materials to use

There are a multitude of CSR products to choose from, starting from the exterior to the interior, and even hidden within your home.

This CSR Style Guide explores the ranges available – and the material colour palettes you can use to bring your home to life.

Choose from classic or streamlined profiles in tiles and bricks, through to modern (and maintenance-free) fibre cement products and easy-care Hebel, along with technology-led, energy-efficient ventilation, insulation, wall wraps and sarking.

All CSR products are available in a variety of colours, sizes, profiles and textures, allowing you to build the style you want, from the outside in.

Thinking about the details

Once you have decided on your home design and material colour palette, it's time to look at the details.

ROOF

For roofing, assess whether you want tiles with a flat or classic profile, and which style of ridge capping you prefer. The traditional method of capping overlaps, while A-line Ridge capping aligns the capping of the roof end-to-end in one clean, straight line, with no steps.

FACADE

Decide how your bricks are laid (known as the *bond*) – the most common bond is a Stretcher bond. Stacked and Flemish bonds are also popular or you can choose Hit-andmiss brickwork (popular for screening), which allows natural light to shine through. Mortar colours and styles will also play a part in the final look of brick.

Fibre Cement Cladding systems such as Cemintel can be installed in a myriad of ways, from an overlapping, or ship-lapped joint system, to streamlined joints. Most exterior cladding systems can be installed in different orientations; vertical grooved panels will help to elongate a home, while horizontal panels will make a building seem wider. Hebel PowerProfile offers a distinctive facade with the look of traditional standing seam, metal cladding systems. Two profiles in three colours are available to customise your home.

GUTTERS & FASCIA

These elements frame your new house and should be chosen with care. If your overall material colour palette is quite uniform and monochromatic it's best to keep gutters and fascia in the same or similar colour as your roof to ensure a coherent look. For a more distinctive outcome, especially in palettes using varied or contrasting materials and colours, you can either match the gutter to the roof and the fascia to the main tones found in your cladding, or select one colour for both the gutter and fascia and contrast it to the colour used on your roof.

LANDSCAPING

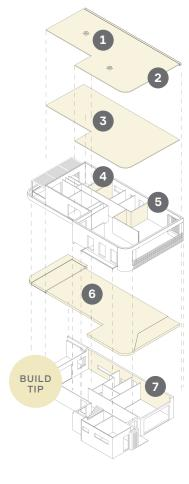
Street appeal is key and goes beyond your building facade materials. Frame your property to complement your chosen house design by using the same exterior materials in landscaping elements, such as the front fence, pathway and porch. Choosing natives for your plantings can also encourage local birdlife and promote shade, as most Australian natives are evergreen.

What you can't see

CSR is helping Australians choose energyefficient and sustainable materials in their build and CSR products are designed for the Australian lifestyle and climate.

Bradford Insulation helps keep homes cooler in summer and minimises heating demands during winter. Bradford roof, wall and underfloor products stabilise temperature and improve energy efficiency, while wall wraps, and roof sarking products assist in managing condensation risk and protect the building frame from the weather. Combined with Bradford roof and sub-floor ventilation, these products help to manage heat in summer and condensation in winter.

Go above and beyond the mandatory 7-Star energy assessment for your new home, with additional material choices to improve the performance of your new home. The building code does not regulate every aspect of performance for each climate zone, so consider acoustics, condensation control and even additional thermal performance during design. Improvements in these areas are easy when you build, but difficult to retro fit. A higher performing home consumes less energy during its life, making the investment good for you as well as the environment.



Our *Contemporary* double storey home design build tip shown here not only looks good – within its layers are performance and energy efficiency products that help it feel as good as it looks.

- 1 BRADFORD VENTILATION
- ${\bf 2}$ BRADFORD ANTICONTM ROOF BLANKET
- 3 BRADFORD THERMOSEAL™ ROOF SARKING
- 4 BRADFORD GOLD™ AND GOLD™ HI-PERFORMANCE WALL & CEILING BATTS
- ${\bf 5}$ BRADFORD SOUNDSCREEN TM ACOUSTIC INSULATION
- 6 CEMINTEL CONSTRUCTAFLOOR® & HEBEL POWERFLOOR
- 7 BRADFORD ENVIROSEAL™ WALL WRAP



SCAN THE QR CODE TO READ OUR
COMPREHENSIVE & EXPANDED STEP
BY STEP PRODUCT SELECTION GUIDE

Bring Your Home To Life

Inspired? Begin your building journey with confidence by learning from the experts at CSR. Here are your next steps:

- **1** Start with the *CSR Style Quiz*. It will help you articulate your personal style and understand what materials resonate with you.
- **2** Next, use the *CSR iDesign* visualiser tool to explore the home designs and material colour palettes featured in this brochure. Using the latest 3D technology, you can apply all nine new palettes onto any of our six designs.
- 3 Visit a CSR selection centre (with your plans and photos) to experience the materials in situ and at scale, while you chat with our experienced CSR design staff and understand how your choices will work with your overall house design.
- 4 Book a Colour Consultation to chat with us further so you can coordinate your entire facade colour scheme including bricks, cladding, roofing, gutter and fascia, window frames and garage doors.

Use the CSR iDesign visualiser tool to explore the home designs and material colour palettes you have seen in this brochure and bring your home to life.

Visualise materials and styles for your home

Select a facade to begin

iDesign

materials and

styles for your

home

等得要是

CEMINTEL









hebel The better way to build

Monier[™] ROOFING

PGH BRICKS & "